

Research Article



Journal of Sustainable Agricultural and Environmental Sciences



511 85

Print ISSN: Online ISSN: Homepage: https://jsaes.journals.ekb.eg/

Efficacy of Certain Insecticides against *Thrips Tabaci* Lind in Cotton Seedlings at El-Gharbia Governorate, Egypt

Fatma H. Hegazy*, Hazem M. Amine and Hanaa A. Naseem

Department of Plant Protection, Faculty of Agriculture, Tanta University, Tanta, Egypt

* Correspondence: fatma.mady@agr.tanta.edu.eg

Article info: -

Abstract:

- Received: 4 January 2025 - Revised: 20 January 2025

- Accepted: 20 January 2025

- Published: 27 January 2025

Keywords:

Cotton (Gossypium barbadense L), Thrips tabaci, m mineral oil, plant extract, Thiamethoxam Cotton (*Gossypium barbadense* L) crop have an important role in the national income of Egypt. Field experiments were achieved during 2023 at El- Gharbia Governorate, Egypt under field condition to evaluate the initial and residual effect of certain insecticides, which applied singly and mixed with Mineral oil or plant extract against *Thrips tabaci* during Seedling stages. Results showed that all tested compounds used separately induced the highest residual reduction against thrips. In the case when insecticides are applied alone, the mean of reduction in insect population varies between 44.31 to 80.37, while the initial effect of all tested compounds causes a moderate reduction giving from 45.49 to 69.15 against cotton Thrips. Also, the results obtained indicated that mineral oil and plant extract, when mixed with all tested compounds, caused a high level of reduction in insect population as initial and residual effect. mineral oil + Thiamethoxam caused the highest initial and residual reduction giving 84.41 and 82.42 respectively to cotton thrips (control). Generally, we can say that all mixtures had potentiation effect which resulted in reducing thrips population (*T. tabaci*) during seedling stage.

1. Introduction

Cotton (Gossypium barbadense L) crop have an important role in the national income of Egypt. Cotton is used to produce textiles and clothing, edible oil, soap, and animal feed; it also provides income for hundreds of millions of people (Alemu et al., 2021; Brandenburg et al., 2022). Cotton plants are infested with many pests all over their life spans, i.e. early in the season, during seedlingstages, mid- season and in the season during fruiting stage which causes a reduction in cotton yield and quality (Din et al., 2016). In recent years cotton pests such as cotton aphids, Jassids, whitefly, thrips and spider mites, cause severe damage to cotton plants (Holling, 1961; El Nawawy et al., 1980: Salama et al., 1984 and Dent, 1991). They are sucking plant juice of green leaves and young bolls and their saliva cause chemical disorders in plant tissues beside transmitting certain viral diseases (Costa and Brown, 1991). Cotton thrips, Thrips tabaci is a polyphagous species attacking more than 200 plant species of field, ornamentals, vegetables and garden crops (Best, 1968 and Cheo et al., 1986). Although primary damage to plants is physical (causing silver necroses), Thrips tabaci is also known to be a vector which transmitting virus disease to several plant and thus causes substantial economic damage (Reddy et al., 1983; North and Shelton, 1986).

Conventional or unconventional insecticides used against *T. tabaci* have shown great effectiveness in controlling this harmful insect. (Abdel-Aziz, 2002; Khattab et al., 2006; Malin-ga and Laing 2021 and Allam et al., 2023). In addition, microbial insecticides and mineral oils have long attracted attention as alternatives to chemical agents for thrip control (Poveda, 2021).

The main objective of this study is the initial and residual effects of the tested compounds either alone at the recommended rate or in combination with two compounds (mineral oil (Kz) or plant extract) against Thrips tabaci infesting cotton seedling stage under field conditions.

2. Materials and Methods

2.1. Experimental design

Field experiment was carried out at El-Gharbia Governorate during 2023 season to evaluate the efficiency of conventional & non- conventional insecticides (Mineral oil, plant extract and Bio-insecticides) and their mixtures against *Thrips tabaci* during cotton–seedlings stage. All tested compounds were sprayed at their recommended rate mentioned before using knapsack sprayer, 10 litre capacity (200 litre spray solution / feddan) on cotton plants with thrips. All treatments were distributed in complete randomized block design replicated three times each of 42m2. Giza 94 varieties was sown on 15 April in 2023 season and all agricultural practices were followed except chemical control. Infestation was assessed before spraying and after 1, 4, 7, 10 and 15 days of spraying by collecting 10 cotton seedlings from each treatment and the untreated one then inspected the collected seedling using lens in the field early morning from top, middle and bottom leaves randomly to determine the number of the thrips stages (nymphs and adults). The insecticides were applied at their recommended doses in 5th week when the peak incidence of thrips was observed (Bashir et al. 2020).

2.2. Insecticide used

The materials used consisted of five chemistry synthetic insecticides, one bio insecticide and one plant extract in addition to mineral oil. In the latter, all insecticides were applied mixed with Mineral oil or plant extract. in Table (1) the assessment insecticide at these experiments is recorded and their doses used According to the Ministry of Agriculture's recommendations.

2.3. Plant extract

To study the influence of garlic (*Allium sativum* L.: Liliaceae), extract on *Thrips tabaci* in cotton-seedlings stage. The extract was prepared as follows; 250 gm. of fresh garlic bulbs were crushed then the bulbs were soaked in one liter of distilled water for one hour, and then the mixing was filtered through filter paper. The stock solution was stored in a bottle container and was kept in refrigerator for use.

2.4. Statistical analysis

Percentages of reduction for the infestation of the target pest were estimated according to Henderson and Telton (1955) equation as follows:

Reduction % = [1 - (a / b) x (c / d)] x 100

Where:

a = No. of individuals in treatment after spraying

b = No. of individuals in treatment before spraying

c = No. of individuals in (control) before spraying

d = No. of individuals in (control) after spraying

Data were analyzed by subjected to analysis of variance (ANOVA). Means were determined for significance at 0.05 using LSD test.

	Table 1. Tested compounds in the field application	. formulations and recommended d	loses on cotton thrips. <i>Thrips tabaci</i> .
--	--	----------------------------------	--

Common name	Trade name	Formulation	Rate of application/fedan
1- Mineral oil	Kz Oil	EC	7 L
2- Beauvaria bassiana	Biosect	32 x 10 ⁶ conidia / ml WP	800 gm
3- Allium sativum	Garlic extract		40 ml
4- Abamectin	Orgamactin	1.8%EC	200 ml
5- Emamectin benzoate	Excellent	1.9%EC	200 ml
6- Lambda-cyhalothrin	Magnock	5%EC	500 ml
7- Imidacloprid	Magnock	Wg 70%	140 gm
8-Thiamethoxam	Actara	25% WG	80 gm

3. Results

Evaluation of tested compounds on *Thrips tabaci* under field conditions. The initial and residual effects of the tested compounds either alone at the recommended rate or in combination with two compounds (mineral oil (Kz) or *Allium sativum* extract) against *Thrips tabaci* infesting cotton seedling stage could be discussed as follows:

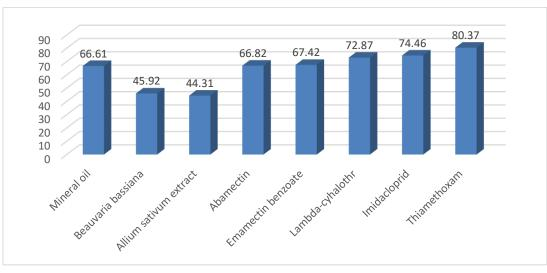
3.1. Efficacy of certain insecticide used only against *T. tabaci* in cotton field.

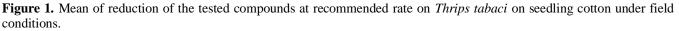
According to the Ministry of Agriculture's recommendations for the use of natural products and safe materials to control pests, effective materials must provide an initial reduction effect of at least 70% and a residual reduction effect of at least 40%. Ministry of Agriculture (1993). The residual effect was calculated as an average of the total effect after 4, 7, 10 and 15 days after spraying. Ac-cording to this recommendation, results in table (2) and fig. (1) which show the effect of tested compounds against cotton thrips, *Thrips tabaci* indicated that most tested compound individually gave high residual effect agree with the Ministry of Agriculture recommendations except in case of initial effect which showed low initial effect less than that of recommendations. The obtained data in table (2) indicated that the initial and residual reduction (one day after treatment and mean of total effect) was the highest percentage caused by Thiamethoxam (69.15% and 80.37%) followed by Imidacloprid (67.17% - 74.46%). While the *Allium sativum* extract exhibited the lowest initial and residual reduction (45.49% - 44.31%).

	0/ D (Initial affaat)	Reduc					
Treatment	%R (Initial effect) after 1 day	4 Days	7 Days	10 Days	15 Days	Mean %R	
Mineral oil	61.40	73.21	72.18	65.94	58.22	66.61b	
Beauvaria bassiana	33.93	43.33	51.32	53.39	46.30	45.92c	
Allium sativum extract	45.49	51.23	49.17	42.32	32.21	44.31c	
Abamectin	65.0	74.19	72.37	65.0	55.92	66.82b	
Emamectin benzoate	68.80	72.81	71.01	66.13	57.54	67. 42b	
Lambda-cyhalothr	65.00	77.25	80.20	73.31	65.98	72. 87ab	
Imidacloprid	67.17	79.36	81.43	74.68	67.13	74.46ab	
Thiamethoxam	69.15	89.94	81.47	79.89	78.98	80.37a	

Table 2. Reduction percentages of the tested compounds at recommended rate on Thrips tabaci on seed	dling cotton under
field conditions.	

* Mean followed by the same letter in each column are not significantly different according to the LSD 0.05.





3.2. Efficacy of certain insecticide used only against *T*. *tabaci* in cotton field

The data mentioned in table (3) indicated that, all the tested compounds produced a pronounced reductions in the numbers of the cotton thrips after application and show all tested compounds mixtures with mineral oil

against *Thrips tabaci* infesting cotton seedling stage gave high initial and residual effect except case of mineral oil + *Beauvaria bassiana* which gave low initial effect less than that of recommendations with reduction percentage 67.73.

Table 3. Reduction percentages of the tested compounds mixed with Mineral on *Thrips tabaci* on seedling cotton under field conditions.

Treatment	%R (Initial effect)	Reduc	Mean %R			
Ireatment	after 1 day	4 Days	7 Days	10 Days	15 Days	Mean 70K
Mineral oil	65.63	69.90	68.49	62.72	55.39	64.46e
Mineral oil + Beauvaria bassiana	67.73	75.65	69.96	67.10	63.40	68.72de
Mineral oil + Abamectin	73.49	78.72	77.84	73.50	70.01	74.76cd
Mineral oil + Emamectin benzoate	73.42	75.49	74.71	71.60	67.96	72.65cde
Mineral oil + Lambdacyhalothrin	81.10	80.43	80.78	76.85	79.13	79.63bc
Mineral oil + Imidacloprid	82.52	87.41	86.87	83.19	78.81	83.81ab
Mineral oil + Thiamethoxam	88.76	95.47	89.38	86.97	84.63	89.05a

* Mean followed by the same letter in each column are not significantly different according to the LSD 0.05.

3.3. Efficacy of certain insecticide mixed with *Allium sativum* extract on *T. tabaci* in cotton field.

Data presented in table (4) revealed excellent results due to the use of the mixture of *Allium sativum* extract with tested compounds compared with using the compounds individually against cotton thrips. These results gave the highest initial and residual effect. Generally, that *Allium sativum* extract when combined with all the tested compounds induced high initial and residual effect agrees with the Ministry of Agriculture recommendations. Furthermore, the general means of reduction percentages revealed that *Allium sativum* extract + Thiamethoxam extract was the most toxic compound against cotton thrips, the mean values were 84.41 for initial effect and 82.42 for residual effect followed by *Allium sativum* extract + Imidacloprid with 78.45 and 78.84 respectively

Table 4. Reduction percentages of the tested compounds mixed with *Allium sativum* extract on *Thrips tabaci* on seedling cotton under field conditions.

	% R (Initial effect) after 1 day	Reduction% after (Residual ef-				Mean %R
Treatment		fect)				
		4	7	10	15	Mean 70K
		Days	Days	Days	Days	
Allium sativum extract	50.87	48.30	46.04	40.45	34.11	44.07d
Allium sativum extract + Mineral oil	70.52	76.69	76.17	71.53	53.22	69.92bc
Allium sativum extract + Beauvaria bassiana	70.34	73.04	69.67	61.97	51.24	65.46c
Allium sativum extract + Abamectin	74.23	80.01	80.13	65.178	65.35	73.15abc
Allium sativum extract + Emamectin benzoate	72.39	77.45	76.78	71.01	52.57	70.34bc
Allium sativum extract + Lambdacyhalothrin	77.17	83.28	79.38	69.86	69.90	76.03ab
Allium sativum extract + Imidacloprid	78.45	83.02	85.10	81.80	64.46	78.84ab
Allium sativum extract + Thiamethoxam	84.41	83.55	86.47	80.52	76.59	82.42a

* Mean followed by the same letter in each column are not significantly different according to the LSD 0.05.

Mean followed by the same letter in each column are not significantly at 5% level.

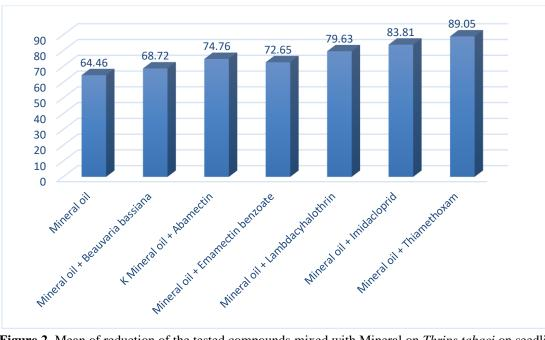


Figure 2. Mean of reduction of the tested compounds mixed with Mineral on Thrips tabaci on seedling cotton.

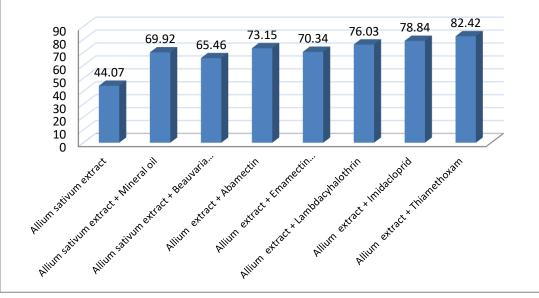


Figure 3. Mean of reduction of the tested compounds mixed with *Allium sativum* extract *Thrips tabaci* on seedling cotton.

As shown in figure (2 and 3) the Mineral oil and *Allium sativum* extract adjuvant clearly increased the residual mortality when added to all compounds tested of *Beauvaria bassiana*, Abamectin, Emamectin benzoate, Lambdacyhalothrin, Imidacloprid and Thiamethoxam which caused 68.72%, 74.76%, 72.65%, 79.63, 83.81% and 89.05% reduction for Mineral oil respectively and 65.46%, 73.15%, 70.34%, 76.03%, 78.84% and 82.42% reduction for *Allium sativum* extract against *Thrips tabaci* infesting cotton seedling stage as residual effect, respectively.

4. Discussion

Many investigators studied the control of *Thrips tabaci* by plant extracts as effectives materials (Allam et al., 2022; Qari et al., 2020; Ihsan et al., 2022 and Allam et al., 2023). In addition (Din et al., 2015; Fakeer and Ahmed, 2022) where they found that, Imidacloprid and Thiamethoxam were very successful against thrips.

For bio pesticides (Wawdhane et al., 2020) found that, *Beauvaria bassiana* was moderately effective 52.53 % against *T. tabaci*. Also (Ain et al., 2021) reported that, *B. bassiana* had a high toxic effect against production of the *T. tabaci* under field conditions.

Generally, the effect of the tested compounds when mixed exceeded pronouncedly that induced when used singly against T tabaci infesting cotton seedling stage. These results agree with those of (Khattab et al., 2006; Hassan 2017; Ali et al., 2023).

5. Conclusion.

The thrips is major pest on cotton plant which create a big problem at the early stages of crop. During the present study the mineral oil and *Allium sativum* extract when combined with all the tested compounds reduced the mean numbers of cotton thrips *Thrips tabaci* during seedling stage and induced high level of reduction of insect population as initial and residual effect.

6. References

Abd-Allah, A. (2011). Influence of some adjutants on efficacy of certain insecticides against onion thrips, *Thrips tabaci* (Lind). Infesting onion and garlic plants. Journal of Plant Protection and Pathology 2(2), 169-178.

Abd-El-Aziz, S. E. (2002). Laboratory and field evolution of some biorational insecticides against onion *Thrips tabaci* (Lind). (*Thysanoptera: Thripidae*) on garlic plant. Bulletin of the Entomological Society of Egypt / Economic series, 28: 123-126.

Ali, R. A.; O. A. Zedan and H. M. Ramadan. (2023). Toxicity of Certain Insecticides and their Mixtures for Manage of Thrips (Thripidae: Thysanoptera) on Onion Crop under Field Conditions. 44(3), 323-329.

Allam, R. O.; Badawy A. M.; and Bakry M. M. (2020). 'Evaluation of certain pesticides and their alternatives against the black vine thrips, *Retithrips syriacus* (Mayet) (Thysanoptera: Thripidae) grapevine', International Journal of Plant Science and Horticulture, 2, 23-31.

Allam, R.; Mohamed G. S.; El-Solimany E.; and Ahmed E.S. (2023). Efficacy of some compounds against *Thrips tabaci* Lind. infesting onion plants at Sohag Governorate, Egypt. International Journal of Agricultural Sciences, 5(2), 67-74.

Ain, Q.; Mohsin A. U.; Naeem M.; and Shabbir G. (2021). Effect of entomopathogenic fungi, *Beauveria bassiana* and *Metarhizium anisopliae*, on *Thrips tabaci* Lindeman (Thysanoptera: Thripidae) populations in different onion cultivars. Egyptian Journal of Biological Pest Control. 31(1),97-104.

Alemu, Z.; Azerefegne F.; and Terefe G. (2021). Sequential Application of Various Insecticides for the Management of Cotton Bollworm (Hubner) *Helicoverpa armigera* (Lepidoptera: Noctuidae) in Cotton Production. East African Journal of Sciences, 15(1),41-50.

Bashir, M.; Atta S.; Nisar M.; Khan A.; Batool M.; Khan K.; Ghramh H.; and Kahtani S. (2020). Management of sucking insects pest complex of cotton through foliar spray of insecticides. Fresenius Environmental Bulletin, 29:5777-5758.

Best, R. J. (1968). Tomato spotted wilt virus. Advances in Virus Research, 13, 65-145.

Brandenburg M.; Bizuneh B.; Teklemedhin T. B.; Woubou A. M. (2022). Sustainability in Ethiopian Textile and Apparel Supply Chains. In Africa and Sustainable Global Value Chains (pp. 195-215). Springer, Cham. Available at: https://doi.org/10.1007/978-3-030 78791-2_9

Cheo, J. J.; Man R. F. I.; Gonsavres D.; and Mitchell W. C. (1986). Reservoir weed hosts of tomato spotted wilt virus. Plant Disease, 70: 1014- 1017.

Costa, H. S.; and Brown J. R. (1991): Variation in biological characteristics and esterase pattern among population of *Bemisia tabci* and the association of one population with silver symptom induction.Entomology Expperimentalisy applicant, p p 211-219.

Din, M.; Nadeem M. K.; Ali M.; Waqar M. Q.; Ali M. A.; and Masood N. (2015). Efficacy of some insecticides against cotton thrips (*Thrips tabaci* Lind.) under natural field conditions. Journal of Environmental and Agricultural Sciences, 5, 1-3.

Din, Z. M.; Malik T. A.; Azhar F. M.; and Ashraf M. (2016). Natural resistance against insect pests in cotton. The Journal of Animal & Plant Sciences, 26(5), 1346-1353

Dent, D. (1991): Insect pest management. C. A. B. International, pp. 295.

El- Nawawy, A. S.; Ashri M. A.; and Salama A. (1980). The effect of different pyrethroids, several O.P. compounds and certain mixtures on the sucking pests M, cotton fields in Kafr El-sheikh Governorate (A. R. Egypt). Med Fac. Landbouww. Rijksum v. Gent, 34/3: 659-665.

Fakeer M. M.; and Ahmed M. A. I (2022). Toxicity Assessment of Certain Insecticides Against the Onion Thrips, *Thrips tabaci* Lindeman (Thysanoptera: Thripidae) on Onion Crop Under Field Conditions. New Valley Journal of Agricultural Science, 2(6), 565-572.

Hassan, A. F. M. (2017). Efficiency of imidacloprid, thiamethoxam and profenophos alone or in mixtures for controlling the sucking insect pests and mites in cotton under field condition. Egyptian Scientific Journal of Pesticide, 3(2), 23-28.

Henderson, C. F.; and Telton E. W. (19550). Test with acaricides against the brown wheat mite. Journal of Economic Entomology, 48: 157-161.

Holling, C. S. (1961). Principle of insect predation. Annual Review of Entomology, 6: 163-182.

Ihsan, A.; Hussain R.; Sarwar J.; Ullah N.; Iqbal T.; Mujeeb A.; Ahad H.; Qamar U.; and Haq N. U. (2022). 'Manipulation of synthetic and aqueous herbal extracts for the management of onion thrips, *Thrips tabaci*, Lind (Thysanoptera: Thripidae)'. Journal of Xi'an Shiyou University, Natural Science Edition, 18(9), 696-710.

Khattab, M. K.; Manoon Y. R.; Hussain S. A. S.; and Tahir I. (2006). Coparative effect of neem (*Azadirach indica*) oil and water extract is Baythroid Tm against white fly, jassids and thrips on cotton. Pakistan Entomologist, 28 (1), 31-37.

Malinga, N.; and M. Laing (2021). Efficacy of three biopesticides against cotton pests under field conditions in South Africa. Crop Protection, 145(2).

Ministry of Agriculture (1993). Protocol of evaluation the efficiency of pesticides in Egyptian culture. 85 pp.

North, R. C.; and Shelton A. M. (1986). Over wintering of the onion thrips. *Thrips tabaci* (Lind) (Thysanoptera: thripidae) in New York. Environmental Entomology, 15: 695-699.

Reddy, D. V. R.; Amin P. W.; Medonald D.; and Ghaneker A. M. (1993). Epidomoloy and control of groundnut bud necrosis and other diseases of legume crops in India caused by tomato spotted wilt virus. pp. 93-102. (Blackwell Oxford, England, 377 pp.).

Poveda, J. (2021). 'Trichoderma as biocontrol agent against pests: New uses for a mycoparasite'. Biological Control, 159, 104634.

Qari, S. H., Khalil A. H.; Abdelfattah N. A.; and Shehawy A. A. (2020). 'Effect of different plant extracts and nanoparticles on *Thrips tabaci* (Lind.) (Thysanoptera: Thripidae) under field conditions and their allelopathic potential on the onion, *Allium cepa* L. using bioassays and RAPD analysis', Egyptian Journal of Biological Pest Control, 30, 13.

Salama, A.E.; Adam F. A.; El-Nawawy A.; Abbassy M.; and AboSalem M. (1984). Sequential insecticide treatments for the control of sucking pests with regards to some of their predators. Med. Fac. Landbouw. Rinkswily. Gent., 49: 885-891.

Wawdhane, P. A.; Nandanwar V. N.; Mahankuda B.; Ingle A. S.; and Chaple K. I. (2020). Bio-efficacy of insecticides and bio pesticides against major sucking pests of Bt- cotton. Journal of Entomology and Zoology Studies, 8(3), 829-833.